On Covert Acoustical Mesh Networks in Air

Michael Hanspach and Michael Goetz Fraunhofer FKIE, Wachtberg, Germany Email: {michael.hanspach, michael.goetz}@fkie.fraunhofer.de

Abstract—Covert channels can be used to circumvent system and network policies by establishing communications that have not been considered in the design of the computing system. We construct a covert channel between different computing systems that utilizes audio modulation/demodulation to exchange data between the computing systems over the air medium. The underlying network stack is based on a communication system that was originally designed for robust underwater communication. We adapt the communication system to implement covert and stealthy communications by utilizing the near ultrasonic frequency range. We further demonstrate how the scenario of covert acoustical communication over the air medium can be extended to multi-hop communications and even to wireless mesh networks. A covert acoustical mesh network can be conceived as a botnet or malnet that is accessible via near-field audio communications. Different applications of covert acoustical mesh networks are presented, including the use for remote keylogging over multiple hops. It is shown that the concept of a covert acoustical mesh network renders many conventional security concepts useless, as acoustical communications are usually not considered. Finally, countermeasures against covert acoustical mesh networks are discussed, including the use of lowpass filtering in computing systems and a host-based intrusion detection system for analyzing audio input and output in order to detect any irregularities.

Index Terms—malware, network covert channels, wireless mesh networks, ultrasonic communication

I. INTRODUCTION

If we want to exploit a rigorously hardened and tested type of computing system or networks of this type of computing system, we have to break new ground. Covert channels are communication channels utilizing means for communications that have not been designed for communication at all [1]. With a covert channel, we can circumvent system and network security policies by exploiting new, previously unregarded communication media. In operating systems, covert channels are usually established by exploiting shared resource access between different processes, establishing a covert storage channel by encoding data in parts of the operating system that were not considered for communication at all or establishing a covert timing channel by manipulating and analyzing the timing behavior of shared resources.

In computer networks, covert storage channels can be established by utilizing normally unused parts of communication protocol headers and covert timing

Manuscript received June 29, 2013; revised October 31, 2013. Corresponding author email: michael.hanspach@fkie.fraunhofer.de. doi:10.12720/jcm.8.11.758-767

channels could be established over the timing behavior of network requests.

As a shared media for covert communications, not only shared computing resources or preexisting network interfaces could be used. One can imagine a covert network channel between different computing systems, establishing a completely new network interface based on physical emanations. Alongside the established radio emanations frequently used in network communications, optical or acoustical emanations could also be used as means for communications. Although the existing radio communication standards are mature enough for regular wireless communications, they are not used in our scenario as they are already known to the computing system's operating system and actively managed by the operating system. For covert communications we specifically demand devices that are:

- 1) Usable as either a sending or a receiving device i.e. they are able to output or input a physical emanation type.
- 2) Accessible to the sending or receiving process.
- Not yet established as a communication device and, therefore, not subject to the system and network policies.
- 4) Able to support stealthy communication to prevent immediate detection of the covert channel.

In this article, we specifically target covert communications over acoustical emanations, utilizing speakers and microphones (available in commonly available computing systems) as sending and receiving devices (see 1) that are commonly accessible (see 2) to application partitions of the operating systems that might be in need to process audio (e.g. for video conferencing or IP phone communications). Speakers and microphones are also not established as means for communication and are not widely considered in security and network policies (see 3). Regarding 4, stealthy communication can be implemented in acoustical networks by utilizing inaudible frequencies i.e. the ultrasonic or near ultrasonic frequency range. In a loosely related approach, an operating system covert channel based on acoustic wave propagation has already been constructed by Hanspach and will be described in a future article.

We do not only target covert communication between two computing systems or two isolated application partitions on a single computing system, but we establish means for multi-hop communications between different participants. As the underlying communication system, we utilize a specific network stack that has originally been developed for underwater communications. Preexisting

TCP/IP stacks could not reasonably be utilized for acoustical networks due to their comparably large overhead, but a loosely related addressing scheme is used where 5 bits are available for host addressing.

By providing multi-hop communication, we can significantly extend the communication range of the covert channel in order to interconnect scattered devices to a full-fledged wireless mesh network. With a covert acoustical mesh network, we can offer a whole range of covert services to the participating computing systems, including internet access via an IP proxy.

In the considered scenario, we are able to show that even high-assurance computing systems can be exploited to participate in a covert acoustical mesh network and secretly leak critical data to the outside world.

The remainder of this article is structured as follows.

In Section II, we introduce the concept of covert networks and a scenario for covert and stealthy wireless communication between isolated computing systems. In Section III, we present the fundamental concepts of the underlying communication system that we are using for covert communications in the targeted scenario. In

Section IV, we describe our experimental setup for covert communications and necessary adaptions to the utilized communication system. We construct an acoustical mesh network and describe the performance and reliability of the utilized communication system in the targeted scenario. In Section V, we present different applications for covert mesh networks. In Section VI, we explore potential countermeasures against participation in a covert acoustical mesh network. In Section VII, we discuss related work and how it differs from our work. In Section VIII, we conclude the article, discussing our results and giving an outlook at possible future research.

II. SCENARIO

The basic scenario for covert communications between two computers is depicted in Fig. 1.

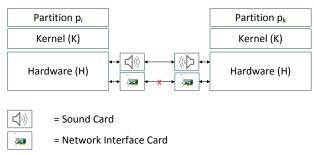


Figure 1. Scenario for two computers as part of a covert network

Two computers that are not connected to each other via established types of network interfaces (e.g. IEEE 802.3 Ethernet [2] or IEEE 802.11 WLAN [3]) or that are prohibited to communicate with each other over these established types of network interfaces are, nevertheless,

able to communicate with each other by using their audio input and output devices (microphones and speakers).

We assume a high-assurance setup where a component-based operating system (as described by Jaeger $et\ al.$ [4] as an operating system that consists of a small trusted computing base and individual service components) is used to define fine-grained mandatory access control policies for communications between isolated application partitions. A component-based operating system is usually governed by a reference monitor in the kernel K (as introduced by Anderson [5]), which is an access control monitor that has always to be invoked in IPC (here: inter-partition communication) decisions.

Even in a component-based operating system that is governed by a reference monitor, acoustical communication is possible between p_i and p_k , representing application partitions on different computing systems, as long as audio input and output devices as part of the underlying hardware H are accessible to both p_i and p_k . While it would be an easy solution to just disallow access to the audio hardware, this is not possible, when p_i and p_k are in need of audio access (e.g. for ip phone conversations). Still there are applicable countermeasures against participation of a computing system in a covert acoustical network, as it will be presented in Section VI.

We will now extend the scenario of a covert acoustical network to a covert acoustical mesh network. A possible topology of a covert mesh network is depicted in Fig. 2.

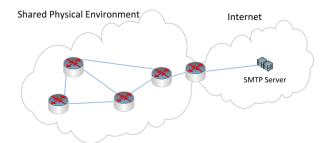


Figure 2. Topology of a covert mesh network that connects a shared physical environment to an SMTP server inside the internet

In a covert acoustical mesh network, more than two computing systems in a shared physical environment (i.e. within the physical communication range between two connected nodes) can be connected to the mesh network and computing systems are able to communicate indirectly by following routing paths over multiple hops.

We distinguish between three types of participants in a covert mesh network:

• Infected drone

An infected computing system that offers covert services or serves as a router in the covert mesh network

Infected victim

An infected computing system that is targeted by the attacker to secretly leak information to other participants of the covert mesh network

Attacker

The computing system controlling the covert mesh network, and the receiver of leaked information

Each of these participants is configured as a sender or a receiver. In case of the infected drone, the computing system has to be configured both as a sender and a receiver, while the infected victim could just be used as a sender and the attacker could only be configured as a receiver. All participants must have installed a compatible acoustic communication system, either by infection of a malware or actively installed (on the attacker). The implementation details of the utilized acoustic communication system are described in the following section.

III. COMPOSITION AND ADAPTION OF THE UNDERLYING COMMUNICATION SYSTEM

A. A Network Stack for Acoustic Communication

Acoustical communication is seldom seen in terrestrial networks since radio offers much higher bit rates and communication ranges. However, acoustical communication is the method of choice in underwater networks, because electromagnetic waves are highly absorbed by sea water. We are, therefore, able to implement a terrestrial acoustical network on top of preliminary studies about robust underwater acoustical communication.

The utilized network stack is an adaption of an emulation system for underwater acoustical networks [6] from the Research Department for Underwater Acoustics and Marine Geophysics (FWG) of the Bundeswehr Technical Center WTD 71 in Kiel. It is splitted into four layers of connected applications:

- 1) Application layer (APP)
- 2) Network layer (NET)
- 3) Error correction layer (EC)
- 4) Physical link layer (PHY)

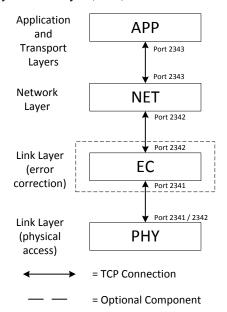


Figure 3. Communication system architecture for covert acoustical mesh networks

All layered applications of the network stack are independent and connected via internal TCP connections for IPC (inter-process communication), as shown in Fig. 3. This structure allows to replace any of the modules, e.g. the application, without the need to touch one of the other layers. The error correction layer is optional and can be left out on devices with limited processing power or memory.

The left column in Fig. 3 lists the layers of the TCP/IP stack, while the right column shows the associated layers/applications within the acoustic emulation system. In the following subsections all three layers (application, network and physical link) are described in detail.

B. Application Layer

The application layer uses the frame format GUWAL (Generic Underwater Application Language) from FWG/FKIE [7]. GUWAL is an operational application language for tactical messaging in underwater networks with low bandwidth. It is based on 16 byte data frames, which include 2 bytes for a header in the beginning and 2 bytes for a CRC checksum at the end. The structure of the GUWMANET/GUWAL protocol is depicted in Fig. 4 (GUWMANET is described in the following section).

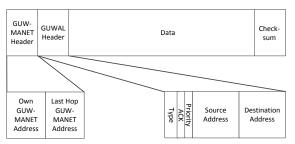


Figure 4. The GUWMANET/GUWAL protocol

The GUWAL header contains a type field, a priority and an acknowledgement flag, two short operational addresses with 6 bit each, a source and a destination address. By only consuming 6 bit, source and destination addresses are designed smaller than regular 32 bit IPv4 addresses in order to save bandwidth. Nevertheless, the address range is sufficient for small acoustic mesh networks.

Additionally, each GUWAL address can also be used as multicast address, if necessary.

Some potential applications for covert acoustical mesh networks based on GUWAL are described in detail in Section V. For our experiments we implemented an example application that parses UTF-8 characters from STDIN. After the GUWAL header one additional byte is used at the application layer to specify the type of payload. Each data frame can include a payload of up to eleven characters. Frames are sent via a TCP connection to the network layer where they are further processed for output.

C. Network Layer

In the network layer we use the Ad-hoc routing protocol GUWMANET (Gossiping in Underwater

Mobile Ad-hoc Networks) from FKIE/FWG [8] as the counterpart to GUWAL. GUWMANET reuses the two 6 bit operational source and destination addresses of GUWAL for network routing. Due to the fact that these addresses can be used as multicast addresses they do not have to be unique in the network. GUWMANET introduces a new 5 bit network address, which should be unique in the local 2 hop neighborhood. This allows to distinguish between all neighbors, which is important to build up routes. In the current version of GUWMANET these network addresses must be set statically. It is intended by FWG/FKIE to implement an automatic network configuration procedure in a future version.

The network header of GUWMANET consists of two address fields, as can be seen in Fig. 4. The first address field contains the network address of the current transmitter. The second field contains the network address of the previous node which forwarded the message before (last hop). While the source and destination addresses of the GUWAL header are end-to-end addresses and static during the complete forwarding process, the transmitter and last hop address in the GUWMANET header changes at each hop.

The route establishment operates on the principle of reactive routing protocols. The first message is flooded through the network. Each node repeats the message and sets the last hop field to the network address of the first node it received the message from. A node generates a temporary routing entry if it overhears that it was selected as last hop in a forwarding from one of its neighbors. After the message reaches one of the destination nodes, it replies with an acknowledgement that is routed back with the temporary routing entries to the source. On the way back, the route is persisted for all further packets. If a route breaks down, the route establishment is initiated again. Further details on the routing protocol are provided by Goetz and Nissen [8].

D. Link Layer

- General Considerations: At the link layer we provide two different acoustic modems with the PHY application, one is minimodem by Mostafa [9] and the other one is the modem of the Adaptive Communication System (ACS), originally developed by FWG and based on GNU Radio [10], an open-source development toolkit for signal processing.
- 2) Error Correction Layer: Both modems can benefit from the optional EC (error correction) layer from FWG/FKIE. The EC layer uses the 16 bit checksum included at the end of each packet to restore packets with one or two bit errors. If a node receives multiple error prone versions of the message, the EC layer tries to merge them into a correct one. More details on the error correction will be included in a future article.
- 3) Physical access using minimodem: Minimodem is a BFSK-based (binary frequency shift keying) acoustic modem. We adapted minimodem to collect

- 18 received bytes in one transmission before sending them up to EC or NET. This way we only forward fully received GUWMANET/GUWAL packets to the upper layers.
- 4) Physical access using ACS modem: The ACS modem uses JANUS [11], a robust signaling method for underwater communications. It is based on FHSS (frequency-hopping spread spectrum) with 48 carriers. Fig. 5 shows the spectrogram that reveals the frequency hopping within a transmission of the ACS modem.




Figure 5. Signal spectrogram—the results of the utilized frequency hopping algorithm are made visible

The center frequency was modified from 4,200 Hz to 18,600 Hz, putting the signal into the near ultrasonic frequency range. In order to avoid undersampling, the sampling frequency was modified from 12,800 Hz to 48,000 Hz and the sample size for each bit value was modified from 256 to 1024. It could be observed that the ACS modem (running on top of a Lenovo T400) was not capable of calculating the IFFT/FFT of size 1024 fast enough in software. Therefore, for any bit position j within a output frame with the associated output frequency $\lambda(j)$ within the frequency hopping sequence λ and for each sample position k, the sample s_k is calculated by (1).

$$s_{k} = \frac{1}{1024} \cdot e^{2\pi i \cdot \frac{\lambda(j)k}{1024}} \cdot w_{k} \tag{1}$$

To obtain a better differentiation between each bit, we multiply the sample with a symmetrical trapezoid window w_k , as can be seen in Fig. 6.




Figure 6: Signal waveform—the preamble and 6 transmitted bits are made visible

In the first 42 ms a preamble for packet detection and synchronization is sent. We added an adapted bandpass filter at the receiver of the original ACS modem in order to filter for the transmitted frequency range (Fig. 7).

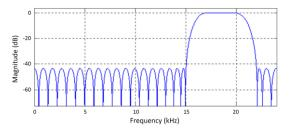


Figure 7. The equiripple bandpass FIR filter designed

The bandpass filter is an equiripple FIR (finite impulse response) filter with a filter order of 52, a density factor of 20, sampling rate of 48,000 Hz and with the stop frequencies set to 15,000 Hz and 22,000 Hz, and the pass frequencies set to 17,000 Hz and 20,000 Hz.

IV. EXPERIMENTS AND MEASUREMENTS

A. Experiment Setup

For the experimental setup we are using five laptops (model: Lenovo T400) as the mesh network participants. As operating system for each node, we installed Debian 7.1 (Wheezy) on each laptop. All experiments were performed at FKIE, building 3, and without any acoustical preparations made.

B. Output Frequency Measurement

The Lenovo T400 features an Intel Corporation 82801I (ICH9 Family) HD Audio Controller. The frequency range that the audio processor is able to output and input is determined by directly connecting the line in and line out jacks and recording an increasing signal from 0 to 35,000 Hz. The resulting graph is depicted in Fig. 8 where the output sound pressure levels are correlated with the output signal frequency. The recorded sound pressure levels are relative values that describe the attenuation of the original audio signal.

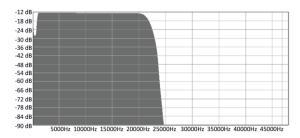


Figure 8. The recorded output/input frequency range of a Lenovo T400 Laptop (Hanning window, FFT, size 512)

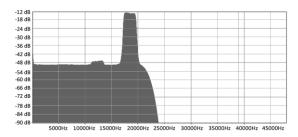


Figure 9. The recorded frequency range of an ACS modem transmission (Hanning window, FFT, size 512)

From the recorded frequency range it can be discovered that we are able to process frequencies in the low ultrasonic range around 20,000 Hz. Previously performed tests with a Lenovo T410 Laptop featuring the Conexant 20585 audio codec (with 192 kHz DAC / 96 kHz ADC) [12] have shown very similar results. The results lead us to the conclusion that ultrasonic or near ultrasonic communication with computing systems of the Lenovo T400 series is possible. From an enlarged version

of the depicted frequency spectrum graph it might also be deducted that infrasound (\leq 20Hz) cannot be reasonably utilized with the sound processor of a Lenovo T400 even if the speakers would be capable of infrasound output.

Fig. 9 shows the output frequency spectrum of a transmission with the ACS modem.

The original preamble of the ACS modem has been replaced by a 0.042 s long preamble (see also waveform, Fig. 6), which is also placed in the near ultrasonic frequency range. The transmission was found to be inaudible to the observers of the experiment at the configured volume levels. To further increase the stealthiness of the transmission, the transmission frequencies might be shifted up to $\geq 20~\text{kHz}$, but that would lead to a decrease in transmission range as acoustic waves are attenuated with higher frequencies (as explained in the following section) and the sound processor gradually attenuates higher frequencies as shown in Fig. 8.

C. Range Experiment

In another experiment we interconnect two laptops in order to gain an understanding of the achievable range in a covert acoustical mesh network. Acoustic waves are attenuated during transmissions in air (or water) due to scattering, absorption and reflection, leading to lower sound pressure levels in the received signal. The degree of the attenuation in our scenario is specifically depending on the distance between transmitter and receiver and on the frequencies used in data transmission. While sound pressure levels are known to decrease with distance along the formula p = 1/r (where r is the relative distance to the audio source) according to the inverse square law for acoustics (see also Smith [13]), acoustic waves are also attenuated in a linear fashion depending on the frequency as described for different types of materials by Umchid [14]. Therefore, we should be able to communicate over longer distances when using audible sound in comparison to ultrasound. For underwater networks, this effect has also been presented by Kalwa (on behalf of the RACUN Consortium) [15]. Fig. 10 shows the setup of the range experiment.




Figure 10. Schematic view of the range experiment at Fraunhofer FKIE

As depicted, the range experiment is performed in an approximately 25 m long corridor at FKIE. Both nodes are placed in direct line of sight to each other with the displays directed at each other so that output of the internal speakers (built-in alongside the keyboard) is loosely directed at the corresponding node. The achievable range is determined by repeatedly transmitting messages and gradually increasing the distance between the nodes with each successful transmission.

- Measurements with Minimodem: With the adapted minimodem a communication range of 3.4 m could be observed. This result could be observed with space and mark frequencies of 18,000 Hz and 18,500 Hz, respectively, and a configured transmission rate of 20 bit/s. Numerous bit errors could be observed in this setup. As more than 2 bit errors per frame could be observed, it was not possible to correct the frames with the EC (error correcting) application. Just like Tofsted, O'Brien, D'Arcy, Creegan and Elliott [16] we observed relatively quiet but still audible click sounds during the transmissions. These effects could be minimized by adjustment of the output volume levels in minimodem to the point where these effects became inaudible to the persons involved in the experiment. While communication was still possible with the reduced volume levels, this configuration lead to reductions in the achievable transmission range. A better approach to counter these noises might be to fade in and fade out any frequency transition in the output transmission.
- 2) Measurements with ACS Modem: With ACS modem, transmissions over a distance of up to 19.7 m could be observed with a transmission rate of approximately 20 bit/s. No bit errors could be observed in a transmission over this range. Numerous bit errors could be observed at higher ranges, where connectivity could not be established at all with a further distance of approximately 1 m.

D. Interconnection Experiment with ACS Modem

Fig. 11 shows the experiment setup for a covert network of 5 participants with the adapted ACS modem.

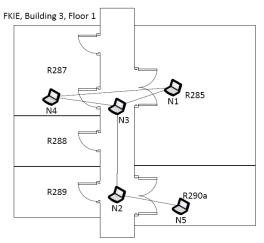


Figure 11. Schematic view of the interconnection experiment at Fraunhofer FKIE

The nodes are placed in a mixed office/lab environment at FKIE. Every node is placed in direct line of sight to another node in order to establish connectivity. While indirect communication over reflections from walls and doors has also been tested, connectivity could only be established over direct communications. Table. I shows the distances between connected nodes in the performed experiment.

TABLE I.: DISTANCES OVERCOME BETWEEN CONNECTED NODES IN THE INTERCONNECTION EXPERIMENT

Connected Nodes	Distance
N5 ↔ N2	3.4 m
N2 ↔ N3	5.4 m
N3 ↔ N4	2.8 m
N3 ↔ N1	3.3 m
N4 ↔ N1	6.2 m

As one GUWMANET/GUWAL packet is transmitted over a duration of approximately 6 s, a three-hop transmission (using 4 computers) would have a latency of 18 s, which could be confirmed in the experiment setup.

Every sent packet could be delivered successfully (no bit errors at destination) in the 5-nodes-network, either in the first transmission or in one of the three automatic retransmissions. With the equiripple bandpass filter in place (see Fig. 7), common sources of noise (such as human speech) were not found to have a considerable effect on the transmissions. In another test, the absorption of acoustic waves by humans, walking through the experiment setup and, therefore, blocking the line of sight between two nodes, was found to have an adverse effect on connectivity.

Now that we have shown the feasibility of implementing covert acoustical mesh networks, we will have a look at potential applications for these covert networks.

V. APPLICATIONS OF COVERT ACOUSTICAL MESH NETWORKS

A. An Acoustical Multi-hop Keylogger

We use the keylogging software *logkeys* [17] for our experiment on acoustical multi-hop keylogging. The considered scenario is depicted in Fig. 12.



Figure 12. Scenario for a multi-hop acoustical keylogger

The infected victim sends all recorded keystrokes to the covert acoustical mesh network. Infected drones forward the keystroke information inside the covert network till the attacker is reached who is now able to read the current keyboard input of the infected victim from a distant place.

To implement the described scenario, we propose a multi-hop acoustical keylogger (Fig. 13).



Figure 13. A multi-hop acoustical keylogger that is maliciously placed at the infected victim

User input is recorded by the keylogger *logkeys* that must be in place and started with root privileges at the

infected victim. The keylogger is configured to write any keystrokes to a named pipe that is read out by the acoustic transmitter. The transmitter becomes active when a line feed symbol is reached and sends the keystroke information out to the covert network.

The multi-hop acoustical keylogger has been successfully tested in the previously defined experimental setup.

B. Connecting to and Tunneling Over the Internet

In a more advanced experimental setup, we connect the attacker to an SMTP server that is connected to the internet, collecting frames or lines of keystrokes and sending them out as e-mail. For this purpose, we propose an SMTP/TCP/IP proxy (Fig. 14) that encapsulates the data from these frames into the TCP/IP world.

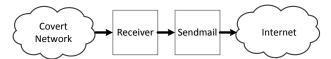


Figure 14. An SMTP/TCP/IP proxy that is used by the attacker to forward the keystroke information into the internet

The acoustical receiver gathers input from the covert network and forwards it to a named pipe. From there, a local mailserver (i.e. sendmail, but a remote mailserver could also be used) is called upon to send an SMTP message out to an arbitrary e-mail address. This message could just contain the recorded keystrokes, but it is also conceivable to include the GUWMANET/GUWAL headers in order to tunnel the protocol over TCP/IP and to extend the covert acoustical mesh network to another covert network at any place in the world. The attacker has to be (directly or indirectly) connected to the internet in order to perform this procedure, but messages could also be gathered and sent out as soon as internet access is established.

Sending out gathered keystrokes to a local SMTP server and forwarding them to a remote e-mail server has been successfully performed in the previously defined experimental setup.

C. Other Applications for Covert Networks

Alongside the presented proof-of-concept, even more applications of covert networks are conceivable. For instance, it might be possible to break two-factor-authentication by extracting the authentication feedback of a hardware dongle or a smartcard. This way, it might be possible to authenticate oneself to a service with the credentials of a different user who tries to authenticate himself at the very moment.

Alongside keystroke information it would also be possible to forward other security critical data such as private encryption keys or small-sized text files with classified information from the infected victim to the covert network. This data could be sent out periodically to maximize the likelihood of data extraction from the

host and it could also be spread to different environments when the computing system is carried around.

Finally, an infected drone might not only serve as a router in the covert network, but it might also offer covert services to the network. A covert service is a network service that could, for instance, provide access to further networks (e.g. the internet, if the attacker is not connected to the internet itself).

Against malicious participation in a covert acoustical mesh network, countermeasures might be applied as described in the following section.

VI. COUNTERMEASURES AGAINST INFORMATION LEAKS FROM COVERT NETWORKS

A. Implementing Audio Filtering Options

If audio input and output devices cannot be switched off, implementation of audio filtering options may be an alternative approach to counter maliciously triggered participation in covert networks. In Linux-based operating systems, a software-defined audio filter can be implemented with ALSA (Advanced Linux Sound Architecture) in conjunction with the LADSPA (Linux Audio Developer's Simple Plugin API) as mentioned by Phillips [18].

The specific frequencies used by the presented acoustic modem could be filtered out with a bandpass filter.

Another approach would be to filter out all inaudible frequencies with a lowpass filter. We tested a 4-pole lowpass filter with LADSPA and a configured cutoff frequency of 18,000 Hz in the presented experimental setup that effectively prevented inaudible communications in any ALSA-based application.

A general approach for audio filtering in a component-based operating system might be to implement a trusted audio filtering component i.e. an audio filtering guard. The audio filtering guard would be connected to the audio input and output devices and to the operating system partitions p_i and p_j that need access to the audio devices. For all audio input and output operations, the audio guard would apply input and output filters. To ensure that audio filtering is always-invoked in audio input and output, the access control policy of the component-based operating system needs to enforce that audio input and output devices can only be accessed via the audio guard. More details on the concept of an audio filtering guard are provided by Hanspach and Keller [19].

A more advanced approach might be to implement an audio intrusion detection system (IDS) as an operating system guard that does not only filter along predefined settings but supports methods for detection of modulated audio signals and handling input and output based on the signal characteristics.

B. A Host-based Audio IDS Designed as an Operating System Guard

The proposed architecture of a host-based audio intrusion detection guard (Fig. 15) is similar to the

described audio filtering guard, but an IDS state may be included for stateful inspection of audio input and output.

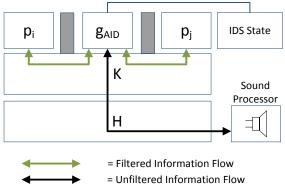


Figure 15. Design concept of an audio intrusion detection guard

The audio intrusion detection guard would forward audio input and output signals to their destination and simultaneously store them inside the guard's internal state where they are subject to further analyses. Signal analyses might include frequency, amplitude and phase measurement in order to detect digital signal processing modes. A decision routine inside the guard would apply filters to the audio interfaces so that any audio input from and output to operating system partitions is filtered. For instance, it might be possible to pitch highly suspicious ultrasonic signals down in order to inform the user of a hidden audio transmission (in a similar fashion, suspicious infrasonic signals could be pitched up). Further information on the captured signal would be included in the operation system's log files in order to enable indepth assessment of a possible attack.

The concept of an intrusion detection guard analyzing device input and output might also be adapted to other types of physical emanations such as modulated optical transmissions that have been described by Frankland [20], Loughry and Umphress [21], and Hasan, Saxena, Tzipora, Shams and Dustin [22]. Related studies are further discussed in the following section.

VII. RELATED WORK

As White et al. [23] pointed out, mobile cyber-physical system applications might be present on common sensory devices (e.g. on smartphones). Malware infected devices might be connected to form a botnet (as described by Dagon, Gu and Lee [24]). With smartphones and similar devices, such a botnet might be built upon one of many network interfaces present in such devices and even on input and output sensors as we describe in this article, although we do not specifically experiment with smartphones and focus at interconnecting laptops. A near-field communication botnet approach based on bluetooth is presented by Singh, Jain, Traynor and Lee [25]. We, instead, use audio communications for our botnet-like approach in near-field communications to construct a covert acoustical mesh network consisting of malware infected drones.

Hasan, Saxena, Tzipora, Shams and Dustin [22] present a botnet approach where different types of physical emanations are used for command-and-control in botnets. In contrast to these authors, we are not only looking at command-and-control messages, but we build a whole covert mesh network from acoustical emanations.

Different types of physical emanations have been discussed as means for information leaking. Van Eck [26] describes the risk from electromagnetic radiations, while

Loughry and Umphress [21] present information leakage from optical emanations. Shamir and Tromer [27], and LeMay and Tan [28] describe acoustical emanations from the computing system (e.g. supply capacitors from the computer's mainboard) that might leak critical information. We are also using acoustical emanations for information leakage, but instead of passively monitoring the computing system in order to exploit a side channel, we actively produce acoustical emanations to construct a covert channel between different computing systems and interconnect them into a covert acoustical mesh network.

For eavesdropping on a computer user's keystrokes by using a computers' physical emanations, several techniques have been proposed. Halevi and Saxena [29] present a study on acoustical emanations from keyboards where the keyboard input is recovered from the sound of a keystroke. Raguram, White, Goswami, Monrose and Frahm [30] discuss a setup where typed input is recovered from environmental reflections, Frankland [20] describes information leakage over keyboard LEDs that are manipulated to carry an optical signal. Moreover, Balzarotti, Cova and Vigna [31] show that keystrokes can be automatically captured by recording the keyboard with a camera and analyzing the video stream. We also gather keystrokes from a computer user, but we record the keystrokes directly on the infected victim (i.e. the user's computer) where a malware needs to be placed in preparation of an attack. This malware contains both a keylogger software and a network stack for covert acoustic communication in order to spread the recorded keystrokes over the covert network.

Using audio as a networking technology has been described by Madhavapeddy, Scott, Tse and Sharp [32], by Yan, Zhou, Shi and Li [33] and by Lopes and Aguiar [34]. Very recently, Nandakumar, Chintalapudi, Padmanabhan and Venkatesan [35] have presented a study on acoustic peer-to-peer near-field-communication (up to 15-20 cm), where eavesdropping by third parties is prevented by the means of signal jamming. Based on the concept of audio networking, we construct a wireless mesh network, not with the ambition to compete with wireless communication standards, but to prove that covert and stealthy communication is possible with audio networking and that critical information can be leaked over a covert acoustical mesh network.

Furthermore, acoustic wave propagation is regularly used in underwater setups as described by Otnes *et al.* [36] and many more authors. We, however, are using a setup for covert air communications while utilizing parts of an underwater communication system [6].

Preliminary work on ultrasonic communication has been performed by Hosman, Yeary, Antonio and

Hobbs [37], by Tofsted, O'Brien, D'Arcy, Creegan and Elliott [16], by Altman, Antebi, Atsmon, Cohen and

Lev [38], and by Li, Hutchins and Green [39]. In contrast to these authors, we show how ultrasonic communication can be placed in the context of information security and how security critical data can be leaked over multiple hops of infected drones.

On behalf of the UCAC Consortium, Leus and van Walree [40] present a setup for stealthy communication with unmanned underwater vehicles where audio messages are transmitted "at a low signal-to-noise ratio (SNR), thereby hiding messages in the ambient noise and reducing the probability of detection by third parties". We also propose a stealthy audio-based communication system, but we primarily aim at providing stealthiness in audio transmissions over the air and from human computer users that might not anticipate information leaks from audio subsystems. With this scenario in mind, we build a mesh network upon audio transmissions that are inaudible to most human computer user by utilizing the near ultrasonic frequency range.

VIII. CONCLUSION

We have shown that the establishment of covert acoustical mesh networks in air is feasible in setups with commonly available business laptops. By reutilizing an underwater communication system, we take advantage of a network stack that was built with robust acoustical communication in mind. The presented approach to covert acoustical mesh networks allows to transmit messages with a rate of approximately 20 bit/s up to a range of 19.7 m between two connected nodes. The complete path of a single frame from the infected victim at the first hop to the attacker at the last hop over two additional infected drones as intermediate hops took 18 s.

Acoustical networking as a covert communication technology is a considerable threat to computer security and might even break the security goals of high assurance computing systems based on formally verified micro kernels that did not consider acoustical networking in their security concept.

We did not specifically address the problem of how to infect a computing system with the malware, but this problem exists with any covert channel technology.

For the prevention of participation in a covert acoustical network, it might not always be acceptable to switch off the audio input and output devices as they might be needed for IP phone communications and other audio applications. For these cases it is possible to prevent inaudible communication of audio input and

output devices by application of a software-defined lowpass filter. An audio filtering guard can be used to control any audio-based information flow in a component-based operating system. In a more complex setup, a host-based audio intrusion detection guard could be implemented that analyzes audio input and output to detect modulated signals or hidden messages in audio playback.

Future studies might include the implementation details of an audio filtering guard or an audio intrusion detection guard, the adaption of even more robust communication schemes, performance and range enhancements and the introduction of new types of covert services and new applications for covert acoustical mesh networks. The adaption to other types of mobile sensory platforms such as smartphones and tablets would be a logical advancement of the developed prototype.

ACKNOWLEDGMENT

We would like to thank Jörg Keller, Henning Rogge and Tobias Ginzler for their helpful comments. We also would like to acknowledge Ivor Nissen at the Research Department for Underwater Acoustics and Marine Geophysics (FWG) of the Bundeswehr Technical Center WTD 71, Kiel, Germany, for providing us with access to the source code of an underwater networking software (based on the open JANUS waveform protocol) that we adapted for setting up a covert acoustical mesh network in air.

REFERENCES

- [1] B. W. Lampson, "A note on the confinement problem," *Commun. ACM*, vol. 16, no. 10, pp. 613–615, Oct 1973.
- [2] IEEE Standards Association. IEEE 802.3 Ethernet. (1985).

 [Online]. Available: http://standards.ieee.org/about/get/802/802.3.html
- [3] IEEE Standards Association. IEEE 802.11 Wireless LAN. (1997).
 [Online]. Available: http://standards.ieeeorg/about/get/802/802.11.html
- [4] T. Jaeger, J. Liedtke, V. Panteleenko, Y. Park, and N. Islam, "Security architecture for component-based operating systems," in *Proc. 8th ACM SIGOPS European Workshop on Support for Composing Distributed Applications*, New York, USA: ACM, 1998, pp. 222–228.
- [5] J. P. Anderson, "Computer security technology planning study," Tech. Rep. ESD-TR-73-51, Volume II. Electronic Systems Divison, AFSC, Oct 1972.
- [6] R. Odugoudar and I. Nissen, "Ad-hoc network emulatio framework for underwater communication applications," in *Proc.* 5th ACM International Conference on Underwater Networks & Systems, Woods Hole, MA: ACM, Sept 2010.
- [7] I. Nissen and M. Goetz, "Generic under water application language (GUWAL)-Specification of tactical instant messaging in underwater networks," Research Department for Underwater Acoustics and Marine Geophysics, Kiel, Germany, Dec 2012.
- [8] M. Goetz and I. Nissen, "GUWMANET-multicast routing in underwater acoustic networks," in *Proc. Military Communications and Information Systems Conference*, IEEE, Oct 2012, pp. 1–8.
- [9] K. Mostafa. Minimodem-general-purpose Software audio FSK Modem for GNU/Linux Systems. [Online]. Available: http://www.whence.com/minimodem/

- [10] E. Blossom, "GNU radio: Tools for exploring the radio frequency spectrum," *Linux J.*, vol. 2004, no. 122, June 2004.
- [11] G. Z. K McCoy and B Tomasi, "JANUS: The genesis, propagation and use of an underwater standard," in *European Conference on Underwater Acoustics*, July 2010.
- [12] Conexant Systems, Inc. HD-Audio CODEC with 4DAC, 6ADC, Mono Class D, 2 Capless Headphone Driver, SPDIF Out/In. [Online]. Available: http://www.conexant.com/Product/Audio/pchdaudio/CX2058X
- [13] J. O. Smith. (Feb 2013). MUS420/EE367A Lecture 2, Computational Acoustic Modeling with Digital Delay. [Online]. Available: https://ccrma.stanford.edu/~jos/Delay/Delay.pdf
- [14] S. Umchid, "Frequency dependent ultrasonic attenuation coefficient measurement," in *Proc. 3rd International Symposium* on *Biomedical Engineering*, 2008, pp. 234–238.
- [15] J. Kalwa, "The RACUN-project: Robust acoustic communications in underwater networks-An overview," in OCEANS, IEEE - Spain, 2011, pp. 1–6.
- [16] D. Tofsted, S. O'Brien, S. D'Arcy, E. Creegan, and S. Elliott, "An examination of the feasibility of ultrasonic communications links," *Army Research Laboratory, White Sands Missile Range*, NM, USA, Tech. Rep. ARL- TR-5200, June 2010.
- [17] Google Code. Logkeys Linux Keylogger. (Jan 2010). [Online]. Available: http://code.google.com/p/logkeys/
- [18] D. Phillips. (Feb 2001). Linux audio plugins: A look IntoLADSPA. [Online]. Available: http://www.linuxdevcenter.com/pub/a/linux/2001/02/02/ladspa.ht ml
- [19] M. Hanspach and J. Keller, "In guards we trust: Security and privacy in operating systems revisited," in *Proc. 5th ASE/IEEE International Conference on Information Privacy, Security, Risk* and Trust, Washington D.C., USA: IEEE, Sept 2013.
- [20] R. Frankland, "Side channels, compromising emanations and surveillance: Current and future technologies," Department of Mathematics, Royal Holloway, University of London, Egham, Surrey TW20 0EX, England, Tech. Rep., Mar. 2011.
- [21] J. Loughry and D. A. Umphress, "Information leakage from optical emanations," ACM Trans. Inf. Syst. Secur., vol. 5, no. 3, pp. 262–289, Aug 2002.
- [22] R. Hasan, N. Saxena, T. Haleviz, S. Zawoad, and D. Rinehart, "Sensing-enabled channels for hard-to-detect command and control of mobile devices," in *Proc. 8th ACM SIGSAC Symposium on Information, Computer and Communications Security*, New York, NY, USA: ACM, 2013, pp. 469–480.
- [23] J. White, S. Clarke, C. Groba, B. Dougherty, C. Thompson, and D. Schmidt, "R&D challenges and solutions for mobile cyberphysical applications and supporting Internet services," *Journal* of Internet Services and Applications, vol. 1, no. 1, pp. 45–56, 2010.
- [24] D. Dagon, G. Gu, and C. Lee, "A Taxonomy of botnet structures," in *Botnet Detection, ser. Advances in Information* Security, W. Lee, C. Wang, and D. Dagon, Eds., Springer USA, vol. 36, 2008, pp. 143–164.
- [25] K. Singh, S. Sangal, N. Jain, P. Traynor, and W. Lee, "Evaluating bluetooth as a medium for botnet command and control," in *Proc.* 7th International Conference on Detection of Intrusions and Malware, and Vulnerability Assessment, Springer, July 2010, pp. 61–80
- [26] W. van Eck, "Electromagnetic radiation from video display units: An eavesdropping risk?" Comput. Secur., vol. 4, no. 4, pp. 269–286, Dec 1985.
- [27] A. Shamir and E. Tromer. Acoustic cryptanalysis: On nosy people and noisy machines. The Blavatnik School of Computer Science, Tel Aviv University. [Online]. Available: http://cs.tau.ac.il/~tromer/acoustic/
- [28] M. D. LeMay and J. Tan, "acoustic surveillance of physically unmodied PCs," in *Proc. International Conference on Security & Management*, June 2006.

- [29] T. Halevi and N. Saxena, "A closer look at keyboard acoustic emanations: Random passwords, typing styles and decoding techniques," in *Proc. 7th ACM Symposium on Information, Computer and Communications Security*, New York, USA: ACM, 2012, pp. 89–90.
- [30] R. Raguram, A. M. White, D. Goswami, F. Monrose, and J.-M. Frahm, "iSpy: Automatic reconstruction of typed input from compromising reflections," in *Proc. 18th ACM Conference on Computer and Communications Security*, New York, USA: ACM, 2011, pp. 527–536.
- [31] D. Balzarotti, M. Cova, and G. Vigna, "Clear Shot: Eaves-dropping on keyboard input from video," *IEEE Symposium on Security and Privacy*, pp. 170–183, 2008.
- [32] A. Madhavapeddy, D. Scott, A. Tse, and R. Sharp, "Audio Networking: The forgotten wireless technology," *IEEE Pervasive Computing*, vol. 4, no. 3, pp. 55–60, July 2005.
- [33] H. Yan, S. Zhou, Z. J. Shi, and B. Li, "A DSP implementation of OFDM acoustic modem," in *Proc. Second Workshop on Underwater Networks*, New York, USA: ACM, 2007, pp. 89–92.
- [34] C. V. Lopes and P. M. Aguiar, "Acoustic modems for ubiquitous computing," *IEEE Pervasive Computing*, vol. 2, no. 3, pp. 62–71, 2003.
- [35] R. Nandakumar, K. K. Chintalapudi, V. Padmanabhan, and R. Venkatesan, "Dhwani: Secure peer-to-peer acoustic NFC," in *Proc. ACM SIGCOMM 2013 Conference*, New York, USA: ACM, Aug 2013, pp. 63–74.
- [36] R. Otnes, A. Asterjadhi, P. Casari, M. Goetz, T. Hus øy, I. Nissen, et al., Underwater Acoustic Networking Techniques, ser. Springer Briefs in Electrical and Computer Engineering, Springer, 2012.
- [37] T. Hosman, M. Yeary, J. K. Antonio, and B. Hobbs, "Multitone FSK for ultrasonic communication," in *Proc. Instrumentation* and Measurement Technology Conference IEEE, 2010, pp. 1424– 1429.
- [38] N. Altman, A. Antebi, A. Atsmon, M. Cohen, and Z. Lev, "Computer communications using acoustic signals," U.S. Patent 7,480,692 B2, Jan. 2009.
- [39] C. Li, D. Hutchins, and R. Green, "Short-range ultrasonic digital communications in air," *IEEE Transactions on Ultrasonics*, Ferroelectrics and Frequency Control, vol. 55, no. 4, pp. 908– 918, 2008.
- [40] G. Leus and P. van Walree, "Multiband OFDM for Covert acoustic communications," *IEEE J. Sel. A. Commun.*, vol. 26, no. 9, pp. 1662–1673, Dec 2008



Michael Hanspach received the master's degree in computer science from University Hagen, Germany in March 2010. He is currently pursuing his Ph.D. degree in computer science at University Hagen. Additionally, he is working as a Research Associate at the Fraunhofer Institute for Communication, Information Processing and Ergonomy (FKIE), Wachtberg, Germany. Previously, he had worked as

a Project Manager at the Federal Office for Information Security (BSI), Bonn, Germany. His research interests include micro kernels, operating system security, network security, covert channels and side channels.



Michael Goetz received the diploma degree in computer science from University Bonn, Germany in December 2009. He is working as a Research Associate at the Fraunhofer Institute for Communication, Information Processing and Ergonomy (FKIE), Wachtberg, Germany since 2010, where he is a specialist in mobile ad-hoc networks. He has been working on acoustic underwater network

topics since the time of his graduation. He participates in the European project RACUN (Robust Acoustic Communication in Underwater Networks) which aims to develop and demonstrate an acoustic low bandwidth network for maritime applications. He is co-author of "Underwater Acoustic Networking Techniques", SpringerBriefs in Electrical and Computer Engineering, Springer, 2012.